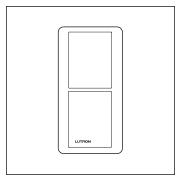
369884e 1 11.16.21

# Square-Style Pico Faceplates

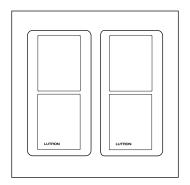
Pico faceplates allow you to coordinate, accent, and blend your lighting controls with your décor, and experience a new way of expressing style and taste.

#### **Features**

- Plastic/Metal faceplates feature square corners and flat edges.
- Glass faceplates feature square corners and beveled edges.
- Faceplate snaps onto the faceplate adapter with no visible means of attachment.
- Pico controls mount flush with the faceplate.
- Pico faceplates work with both square and round style wallboxes. They can also be mounted to any non-metallic<sup>1</sup> surface.<sup>2</sup>



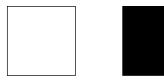
1-Column Faceplate



2-Column Faceplate

#### Colors Available:

#### **Plastic**



TAW TBL Matte Arctic White Matte Black

#### Metal



BC Bright Chrome



SN Satin Nickel



SB Satin Brass



CWH Clear Glass with White Paint

Note: Pico controls shown on this page are for reference only. Pico controls are sold separately.

- Pico controls should not be mounted to metallic surfaces, this may affect the performance of the device.
- Use the provided #6-20 coarse-thread flat head screws and coordinating anchors for mounting to drywall.

### **LUTRON** SPECIFICATION SUBMITTAL

Job Name:	Model Numbers:
Job Number:	

369884e 2 11.16.21

# Model Numbers: Plastic Faceplate

LPFP-S1-XXX-R\* 1-Column

LPFP-S2-XXX-R\* 2-Column

\* "XXX" in the model number represents color/finish code. See Colors Available below.

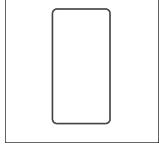
#### Colors Available:



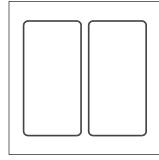


TAW Arctic White

TBL Black







LPFP-S2-XXX-R\*

# Model Numbers: Metal Faceplate

LPFP-S1-XX\*\* 1-Column
LPFP-S2-XX\*\* 2-Column


\*\* "XX" in the model number represents color/finish code. See Colors Available below.

#### Colors Available:

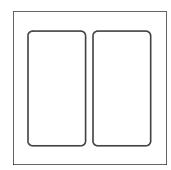


BC

Bright Chrome



LPFP-S1-XX\*\*



LPFP-S2-XX\*\*







SB

Satin Brass

# **LUTRON** SPECIFICATION SUBMITTAL

Job Name:	Model Numbers:
Job Number:	

369884e 3 11.16.21

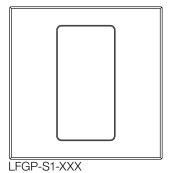
# Model Numbers: Pico Glass Faceplate

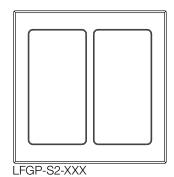
LFGP-S1-XXX*	1-Column
LFGP-S2-XXX*	2-Column

#### Colors Available:



CWH Clear Glass with White Paint





# **LUTRON** SPECIFICATION SUBMITTAL

Job Name:	Model Numbers:
Job Number:	

<sup>\* &</sup>quot;XXX" in the model number represents color/finish code. See Colors Available below.

369884e 4 11.16.21

# **Specifications**

# **Regulatory Approvals**

- CE certified
- UKCA certified
- cULus listed

#### **Environment**

- Ambient operating temperature: 0 °C to 40 °C (32 °F to 104 °F)
- Maximum 90% non-condensing relative humidity
- Indoor use only

### **Product-Specific Features**

- Pico faceplates snap on with no visible means of attachment
- Mount directly to a wallbox or a flat surface
- Compatible with both wired (QSWP-CP, QSWP-DM) or wireless Pico controls

# **Glass-Specific Features**

- Heat-strengthened glass
- Lamination layer will contain the glass in the event of a break

#### Cleaning

• Use only a soft cloth with warm water and mild soap to clean faceplates (no chemical cleaners)

### Warranty

• www.lutron.com/TechnicalDocumentLibrary/369-119\_Wallbox\_Warranty.pdf

#### **LUTRON** SPECIFICATION SUBMITTAL

Ρ	a	g	е

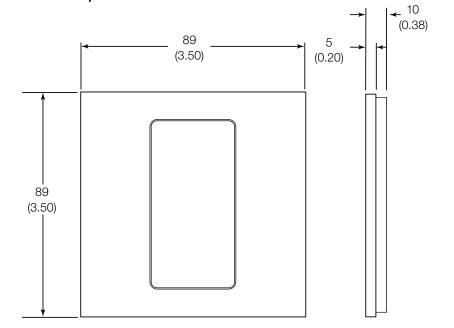
Job Name:	Model Numbers:
Job Number:	

369884e 5 11.16.21

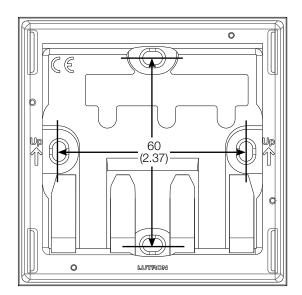
# **Dimensions**

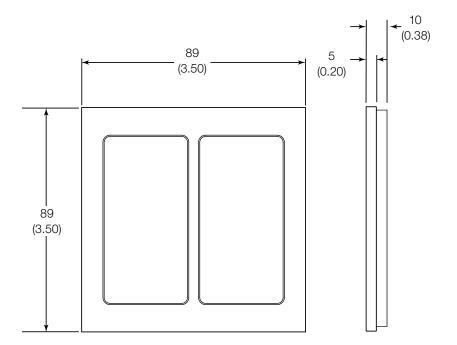
Dimensions shown as: mm (in)

# Pico Faceplate - Plastic and Metal



# Pico Faceplate Adapter





# **LUTRON** SPECIFICATION SUBMITTAL

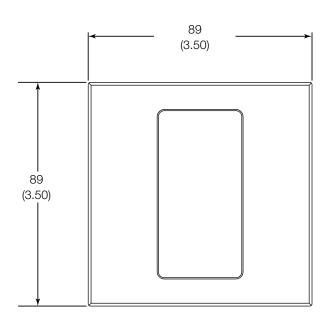
Job Name:	Model Numbers:
Late Neverlage	
Job Number:	

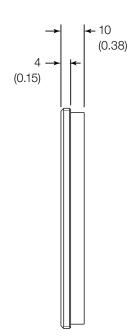
369884e 6 11.16.21

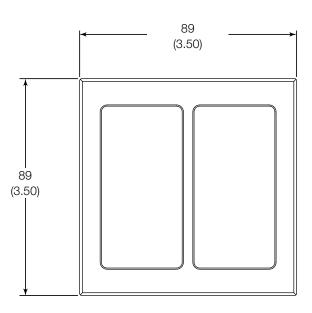
# **Dimensions**

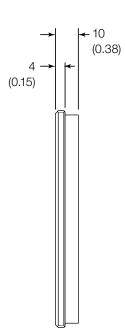
Dimensions shown as: mm (in)

# Pico Glass Faceplate









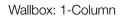
Lutron, the Lutron logo, and Pico are trademarks or registered trademarks of Lutron Electronics Co., Inc. in the US and/or other countries. All other product names, logos, and brands are property of their respective owners.

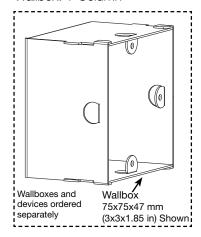
### **LUTRON** SPECIFICATION SUBMITTAL

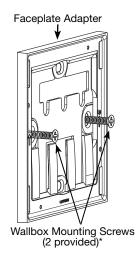
Job Name:	Model Numbers:
Job Number:	

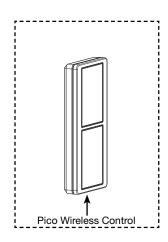
369884e 7 11.16.21

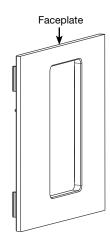
# Mounting



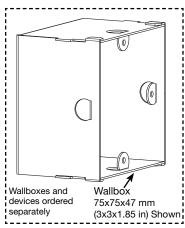


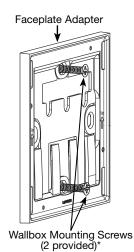


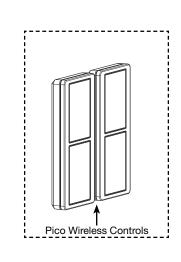




Wallbox: 2-Column

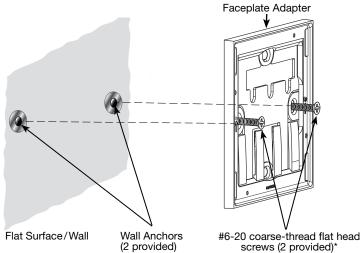


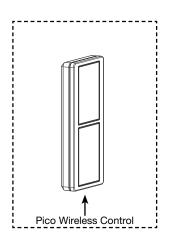






Flat Surface: 1-Column or 2-Column







<sup>\*</sup> The mounting screws may be inserted into either the left/right or the top/bottom locations. The preferred screw locations are shown for each mounting configuration.

### **LUTRON** SPECIFICATION SUBMITTAL

Job Name:	Model Numbers:
Job Number:	