

Floor Standing Data Cabinets

Specification Sheet

ſ

18U 600mm(w) X 1000mm(d) PC: CAB186X10



100000





The tempered lockable glass door .



Lockable and removable side panels.



Lockable Rear Door.



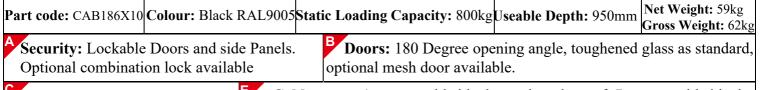
Base cable entry



Optional Fan tray(2 fans for 600mm,4 fans for 800mm or 1000mm deep rack) allow air flow in the cabinet.



Front and rear sets of vertical rails adjust in quarter inch increments. Simply unscrew the rails, adjust them to the required depth and refasten.



Ventilation: Standard roof mount fans can be fitted as well as thermostatically controlled. **Cable entry:** 1 x removable blank panel on the roof, 7 x removable blank panels on the base. As standard the cabinets are supplied with blank panels however these can be changed into a brush strip panel as an optional extra.

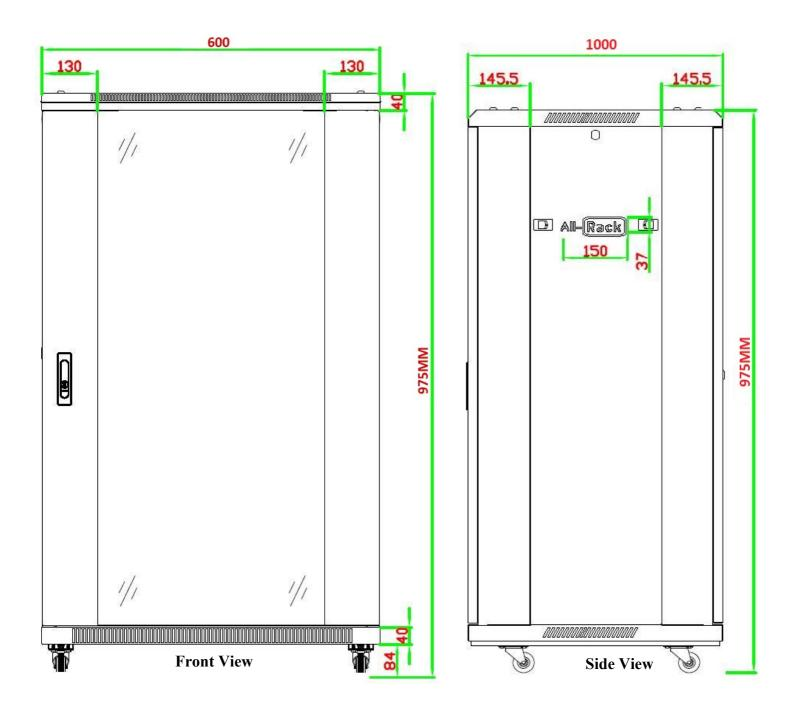
^F Uprights: Front and rear mounting rails are fully adjustable, M6 cagenuts are required to mount equipment to the uprights, threaded uprights are also available . All uprights are numbered.

All cabinets are delivered PRE-BUILT as standard



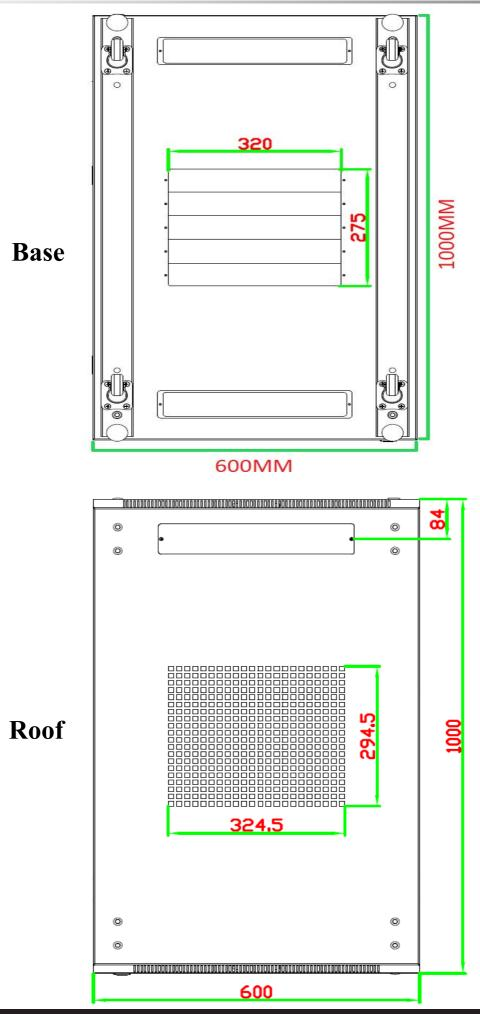








Technical Drawings



www.allrack.co.uk



Rear View

